

Driver Card

Points to re-check:

- your device should be connected to a charger;
- your device should be placed on a dashboard the way the DOT officer has a full view without entering a truck;
- you should be logged in to our system using your credentials.
- 1. Sidebar menu
- 2. **MD**Malfunctions indicator
- 3. **Truck connection**
- 4. The country rule set
- 5. Adrian Fry Current driver name
- 6. October 6.
- 7. O O Current Status / Status Switch
- 8. Dury Cycle BOD HOS counter

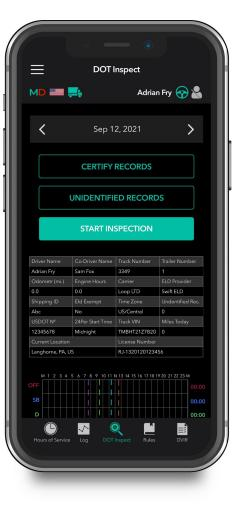


¹ Swift ELD is compliant with the Federal Motor Carrier Safety Regulations CFR §395.15 and 49 CFR 395.20 et seq.

Swift ELD is compliant with Section 83 of The Commercial Vehicle Drivers Hours of Service Regulations regarding the use of the electronic logging devices.



Inspection instructions



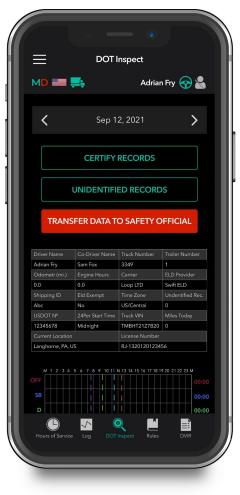
For a driver:

Step 1: Open Inspection pageStep 2: Pass the device to the inspector

For an inspector:

- or data inconsistencies;
- the system is in the ELD mode;
- <> icons allow you to select a date to inspect;
- the form contains all data regarding vehicles, driver, and carrier;
- the graph shows the status change data;
- the table shows detailed data regarding each event.

² If you wish to contact our Support team, you may reach us via phone by +16783875175 or email at Swiftelog@gmail.com



If you need to send Data to FMCSA directly via email or web or you need to send data to the personal email - you should click the 'Start Inspection' and later 'Transfer Data to Safety Official'.

Please, pay attention that here you will see a list of all the co-drivers operating the same truck during the last 8 days period.

4

DOT Inspect

Sep 12, 2021

Swift ELD

Co-Drivers list for (12-Sep-2021): Sam Fox, Kayden Lawson

Adrian Fry 중 器

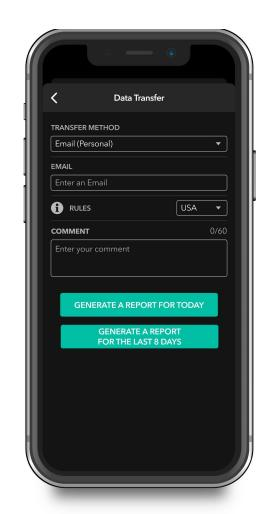
MD 📰 🔜

Data Transfer TRANSFER METHOD Email (Personal) COMMENT Enter your comment SEND Email (Personal)

You may select one of the three options for sending: via web services to the FMCSA directly, via email to the FMCSA or any other account. You may also add comment if needed.



	(e)				
<	Data Trans	sfer			
TRANSFER ME	THOD		н		
Email (Perso	nal)	•	Ш.		
EMAIL					
Enter an Em	ail				
RULES		USA 🔺	Ľ		
COMMENT		USA	ш		
Enter your c	omment	CAN	ш		
		AT FOR TODAY	I		
	GENERATE A REPORT FOR THE LAST 8 DAYS				



If you select Email (Personal), you need to select your country (for America, it is USA). Then you need	Here you have two options to send the logs: choosing "Generate Report for Today" or "Generate Report for	
to enter the recipient's mailbox.	the last 8 days".	